
RACK, DUAL RACK and DOUBLE RACK

Linear rack actuators - Force in push action 650/1500 N - Stoke 180, 350, 550, 750 and 1000 mm







- 10 mm square rack transmission for stroke 180 mm, 350 mm, 550 mm and 12 mm square rack transmission for stroke 750 mm e 1000 mm.
- Supplied with 1,5 m cable.
- Available end brackets or sliding brackets (to be ordered separately); the dovetail slide allows the fixing on the whole length of the rack actuator.
- 24 Vdc version is suitable for installation on smoke and heat extraction systems in conformity to UNI EN 12101-2.
- (*) RACK 24 Vdc approved by Istituto Giordano (test report 243341) and TÜV NUM: KH 00.1.2.

MULTIPLE SYSTEMS

- To guarantee more push points on the same vent the rack actuator can be used either in the Dual Rack version with rack groups or in the Double rack version with auxiliary rack actuators; these systems, since guarantee stability, are particularly adapt to open domes and very large top hinged windows.
- **Dual Rack:** push force 650 N (230 Vac) 750 N (24 Vdc) For each system assembly are necessary 1 Rack actuator, 1 Rack group, 1 connecting rod and 2 end brackets (part No. 40234E see following accessories)
- **Double Rack:** push force 1300 N (230 Vac) 1500 N (24 Vdc) For each system are necessary 1 Rack actuator, 1 Auxiliary Rack actuator in parallel connection, 1 connecting rod, and 2 end brackets (part No. 40234E see following accessories)
- Other multiple systems:

It is also available a rack group double pivot for 3 or more push - points systems.

VOLTAGE SUPPLY
ELECTRIC CONNECTION
OPERATION
FORCE IN PUSH ACTION
FORCE IN PULL ACTION
SPEED
CURRENT ABSORPTION (wit
PARALLEL CONNECTION
LILUT OTOD

CURRENT ABSORPTION (with max load)
PARALLEL CONNECTION
LIMIT STOP
SAFETY STOP

FEEDBACK SIGNAL PROTECTION CLASS

COLOUR PART No.

 STROKE 180 mm
 (A = 400 mm)
 40209F

 STROKE 350 mm
 (A = 570 mm)
 40211T

 STROKE 550 mm
 (A = 770 mm)
 40213V

 STROKE 750 mm
 (A = 970 mm)
 40789D

 STROKE 1000 mm
 (A = 1220 mm)
 40790E

Note: A = lenght of the actuator (see next page)

	RACK	RACK GROUP
Part. No	GROUP	DOUBLE PIVOT
STROKE 180 mm	40223B	40379W
STROKE 350 mm	40225D	40380U
STROKE 550 mm	40227F	40381V
STROKE 750 mm	40754U	40851N
STROKE 1000 mm	40755V	408520

RACK 230 V AC

230 Vac ± 10%

3 wires + earth

650 N

350 N

0,1 A

YES

IP 55

~ 8 mm/s

Electronic


Electronic

SILVER ANODIZED

CONNECTING ROD:

Diameter 12 mm in stainless steel. Quick clutch: fixing accessories are not necessary. Available lengths (distance beetween racks) are:

PART No.



RACK 24 V DC *

24 Vdc ± 10%
2 wires + signalling
by polarity inversion
750 N
650 N
~ 8 mm/s
1 A
YES
Electronic
Electronic
open/close
IP 55

SILVER ANODIZED

40400A 40217D 40219H 40791F 40792G

AUXILIARY	AUXILIARY	
RACK 230 VAC	RACK 24 VDC	
40631P	40636A	
40632S	40637C	
40633U	40638E	
40847J	40849L	
40848K	40850M	

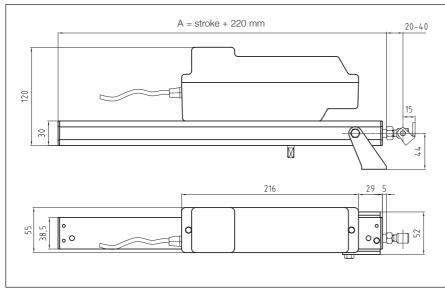


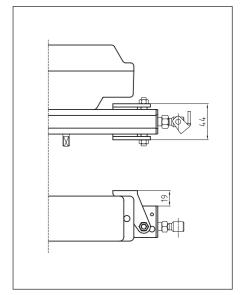











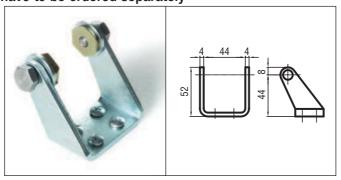


Rack actuator with sliding bracket part No. 40235F

Rack actuator with end bracket part No. 40234E

Accessories: the brackets have to be ordered separately





Galvanized steel sliding bracket part No. 40235F. It allows the fixing for the whole length of the actuator. To use only for single Rack.



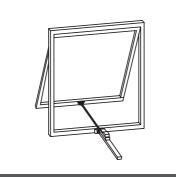
Galvanized steel connector kit to fix the rack on the vent.

Galvanized steel end bracket part No. 40234E. To use for Dual Rack and Double Rack system or single Rack.

Installation examples



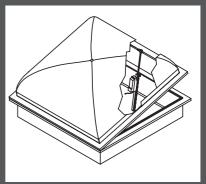
Single rack



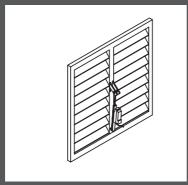
On top hinged window without windowsill with front fixing through sliding bracket part No.



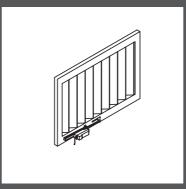
On top hinged window without windowsill with front fixing through end bracket part No. 40234E



On domes with front fixing through sliding bracket part No. 40235F



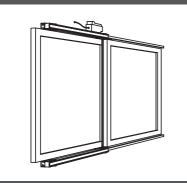
On horizontal louvres with back fixing through sliding bracket part No. 40235F



On vertical sun blades with back fixing through sliding



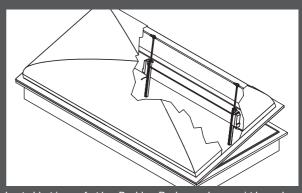
Dual Rack



Installation of the Dual Rack on sliding windows with end bracket part No. 40234E and connection of the two actuators through rod



Doubl e Rack



Installation of the Double Rack on domes with end part No. 40234E and connection of the two actuators through rod



⚠ The instructions for a safe installation are included in the section "SECURITY WARNINGS"

SPECIFICATION PROSPECTS RACK

Electric linear actuator Ultraflex Control Systems. Available strokes 180, 350, 550, 750 or 1000 mm. Voltage supply: 230 Vac or 24 Vdc. Electronic safety limit stop and electronic stop in the intermediate positions. Parallel connection. Colour: silver anodized.

DUAL RACK

System with a second push point composed by one Rack Actuator, one Rack Group, and a connecting rod. Force 650 N/750 N

DOUBLE RACK

System with a second push point composed by one Rack Actuator, one auxiliary Rack and a connecting rod. Force 1300 N/1500 N. Systems with more than two push points can be obtained putting a Rack Group double pivot. Rack 230 Vac and Rack 24 Vdc are conform to 2004/108/CE directive, the 230 Vac version is also conform to 2006/95/CE directive.